$COMO^{TM}$





PURPOSE BUILT TO ENHANCE QUALITY OF LIFE



CM910/1HLNWE



Flexible and modular, Como makes everyday actions easier, enabling increased independence and comfort

Como's styling is contemporary and distinctive, with wiring accessories that are easy to see and use.

Featuring a generous switch surface area and smooth switching action, Como is ideal for everything from senior and assisted living to recreation clubs and modern homes.



CM777WE



CM400THWE

The range offers a suite of switches, powerpoints, dimmers, fan controllers, AV sockets, USB charger and installation accessories.

Whatever your specific needs may be, Como can be customised to meet them

INTEGRATE ADVANCED FUNCTIONS FOR SMART LIVING







Integrate advanced electronic functions into Como, enabling an even stronger independent living offer.

Electronic functions include: no touch switches, skirting lights, movement sensors, USB chargers and emergency safety lighting.

No Touch Switches are activated by waving a hand within 5cm of the switch plate, making it perfect for people with limited hand flexibility. No Touch switches can also be used for auxiliary switching with water taps, doors and other applications.

(Image shown: Cat No.: 572051 + CMAR2MSF + CM910PLWE)

Skirting lights can be customised to offer permanent or movement activated light. Ideal for creating a light path at night to improve visibility and prevent falls.

(Image shown: Cat No.: 572221 + CMAR2MSF + CM910PLWE)

Automatic switches allow lighting to be switched on and off when movement is detected in an area. An ideal hands free solution for a range of spaces.

(Image shown: Cat No.: 572053 + CMAR2MSF + CM910PLWE)

USB Charging module offers a market-leading 2 x 2.4A charging capacity, the fastest available. Charge everything from tablets and phones to fitness bands at their maximum charging speeds. Add them to kitchens, bedrooms, lounge rooms and home offices.

[Image shown: Cat No.: AR770USB2PSAMWE + CMM910/770AWE + CMAR2MSF + CM910PLWE]

Emergency safety lighting. The miniature emergency lighting unit illuminates automatically during a power failure. It can also be detached from the wall to become a hand held torch.

(Image shown: Cat No.: 572222 + CMAR2MSF + CM910PLWE)



Switches











CM910/1HLNWE CM920/2HWE

920/2HWE CM920/3HWE

CM910/1WE CM

Pack	Cat No. Switches 10A - 230-240Va.c.			Pack	Cat No.		ches 10A - 230-240Va.c.
		Plate size 116 x 72mm mounting centres 84mm				Single - plate size 116 x 72mm Double - plates size 116mm square	
		Horizontal switches					ing centres 84mm cal switches
10	CM010/11 II W/F	110112	1 gang large switch, 10A, white	10	CM010/1W/F	_	
10	CM910/1HLWE		i gang large switch, TOA, white	10	CM910/1WE		1 gang switch, 10A, white
10	CM910/1HRDLWE		1 gang large switch with red line, 10A, white	10	CM910/1RDWE		1 gang switch with red line, 10A, white
10	CM910/1HLNWE		1 gang large switch with red LED, 10A, white	10	CM910/1NWE		1 gang large switch with red LED, 10A, white
10	CM910/1IMHLWE		1 gang intermediate large switch, 10A, white	10	CM910/1IMWE		1 gang intermediate switch, 10A, white
10	CM910/1HWE		1 gang switch, 10A, white	4.0	014040/4514/5		4 "h. 45Ah".
10	CM910/1HRDWE		1 gang switch with red line, 10A, white	10	CM910/15WE		1 gang switch, 15A, white
10	CM910/1HNWE		1 gang switch with red LED, 10A, white	10	CM910/15NWE		1 gang switch with red LED, 15A, white
10	CM910/1IMHWE		1 gang intermediate switch, 10A, white	10	CM910/35WE		1 gang switch, 35A, white
10	CM910/1IMHRDWE		1 gang intermediate switch with red line, 10A, white	10	CM910/35RDWE		1 gang switch with red line, 35A, white
10	CM910/15HNWE		1 gang switch with red LED, 15A, white	10	CM910XWE		1 gang push button, 10A, white, engraved "PRESS"
10	CM910/35HWE		1 gang switch, 35A, white	10	CM920/2WE	B	2 gang switch, 10A, white
10	CM920/2HWE		2 gang switch, 10A, white	10	CM920/2RDWE		2 gang switch with red line, 10A, white
10	CM920/2HRDWE		2 gang switch with red line, 10A, white	10	CM920/2NWE		2 gang switch with red LED, 10A, white
10	CM920/2HNWE		2 gang switch with red LED, 10A, white				re switches
10	CM920/3HWE		3 gang switch, 10A, white	4	CM940/3WE	A	4 gang, 3 x switch and 1 x blank, 10A, white
10	CM920/3HRDWE		3 gang switch with red line, 10A, white	4	CM940/3RDWE		4 gang, 3 x switch with red line and
10	CM920/3HNWE		3 gang switch with red LED, 10A, white	4	CM940/4WE		1 x blank, 10A, white 4 gang, 10A, white
				4	CIV174U/4VVE		4 gang, ToA, write
				4	CM940/4RDWE		4 gang with red line, 10A, white
				4	CM940/4NWE		4 gang with red LED, 10A, white
				4	CM940/6WE		6 gang, 10A, white



Powerpoints, Data and TV Sockets

Dimmers and Fan Controllers

















CM787WE

CM777AWE

CM777WE

CM920/2RJ45HWE

CM400TWE

CM400T/2WE CM920/1FC3HWE

CM920/1FC3WE

Pack	Cat No.	Powerpoints 10A - 230-240Va.c. Single - plate size 116 x 72mm Double - plate size 116mm square mounting centres 84mm		
		Horizo	ontal single powerpoints	
6	CM787WE		10A single socket powerpoint, white	
6	CM787NWE		10A single socket powerpoint with red LED, white	
6	CM787/15WE		15A single socket powerpoint, white	
6	CM787/15NWE		15A single socket powerpoint with red LED, white	
		Horizo power	ontal double autoswitch rpoint	
10	CM777AWE		10A double socket powerpoint autoswitch with red LED, white	
		Squar	e double powerpoints	
4	CM777WE		10A double socket powerpoint, white	
4	CM777NWE		10A double socket powerpoint with red LED, white	
		I		

Pack	Cat No.
6	CM400LHWE
6	CM400THWE
6	CM400TWE
4	CM400T/2WE
4	CM400TSW/2WE
4	CM400TSW/2NWE

Pack	Cat No.	Dimmers - 230-240Va.c. Single - plate size 116 x 72mm Double - plates size 116mm square mounting centres 84mm	
		Horiz	ontal dimmers
6	CM400LHWE		2 gang 10A switch and 400VA leading edge dimmer, white
6	CM400THWE		2 gang 10A switch and 400VA trailing edge dimmer, white
		Vertic	al dimmer
6	CM400TWE		2 gang 10A switch and 400VA trailing edge dimmer, white
		Squar	e dimmers
4	CM400T/2WE		4 gang 2 x 10A switch and 2 x 400VA leading edge dimmer, white
4	CM400TSW/2WE		4 gang 3 x 10A switch and 1 x 400VA trailing edge dimmer, white
4	CM400TSW/2NWE		4 gang 3 x 10A switch and 1 x 400VA trailing edge dimmer with red LED, white

		Single - Double	Data and coaxial sockets plate size 116 x 72mm plate size 116mm square ng centres 84mm
		Horize	ontal data sockets
10	CM910/1RJ45HWE		1 gang, RJ45, CAT6, white
10	CM920/2RJ45HWE	88	2 gang, RJ45, CAT6 double socket, white
		Horizo	ontal coaxial sockets
10	CM910/1FFWE		1 gang, F to F type, white
10	CM920/2FFWE		2 gang, 2 x F to F type, white
10	CM910/1PWE		1 gang, PAL to F type, white
		Horizo	ontal combined outlets
10	CM920/2RJ45FHWE		2 gang, RJ45, CAT6, F to F type, white
10	CM920/2RJ45PHWE		2 gang, RJ45, CAT6, PAL to F type, white

4	CM40015W/2NWE	
		Fi Pl m
6	CM920/1FC3HWE	H
6	CM910FC3WE	Ve
6	CM920/1FC3WE	G

an Controllers - 230-240Va.c. late size 116 x 72mm nounting centres 84mm Iorizontal fan controller 2 gang 10A switch and 100VA 3 speed, white ertical fan controller 1 gang, 100VA, 3 speed, white



CM940/4RJFFPWE

4


Square combined outlet 4 gang, RJ45, CAT6, PAL to F type, F to F type, blank, white



USB Charger Mechanisms

Electronic Mechanisms





USB charger extension lead 3m. Čan be used with AR770USB2PSXMWE To extend distance between

USB socket and power supply





0 1 2 0 0 0	012001	
Pack	Cat No.	Automatic switches - 230-240Va.c.
		PIR Movement detection Adjustable detection distance from 3 to 10m Horizontal detection angle: 180° Adjustable luminosity threshold: 3 to 1000 lux Time delay adjustable from 1 sec to 16 min Cycle repeated as long as movement is detected Possible remote manual control with N/C push-button Integrated self-protection against overloads and short-circuits Installation in box min. depth 40mm recommended 2 modules
		PIR With neutral, 3-wire - 1000W
1	5 720 53	Operates: - up to 1000W incandescent and halogen lamps - up to 500VA ELV halogen lamps with ferromagnetic or electronic transformer, fluorescent tubes and compact fluorescent lamps White
		PIR Without neutral, 2-wire - 400W
1	5 720 52	Operates:

5 720 51

Sensitive switches - 230-240Va.c.

halogen lamps

For controlling light sources by simply passing the hand in front of the switch (less than 50mm) Up to 5 sensitive switches can be combined to control the same lighting circuit 3-wire installation IP40

- up to 400W incandescent and

- up to 400VA ELV halogen lamps with ferromagnetic or electronic transformer



Operates:
- up to 1000W incandescent and

halogen lamps - up to 500VA ELV halogen lamps with ferromagnetic or electronic transformer, flourescent tubes and compact flourescent lamps 2 modules White



Electronic Mechanisms





5 722 26

Cat No.



5 722 22



Skirting lights - 230-240Va.c.





Pack

1



Cat No.

5 724 52



5 724 53

Supplied with 4 coloured label 1 module			
	1 W, White		

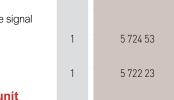
1	5 722 21
1	5 722 26

With LED 0.2 or 1W, White With Motion detector

Standard

With IR detection cell and LED When a person passes, the mechanism detects the presence and lights up. The function is equipped with an audible signal that can be disabled

White



Overdoor lighting unit - 230-240Va.c.

Illuminated lighting unit - 230-240Va.c.

Supplied with diffusers and LED 2 modules



White, red diffuser



White, white diffuser



Miniature emergency lighting unit 230-240Va.c.

Illuminates automatically upon failure Unclips from frame to become portable 2 Modules Mains and charging status **LED Indicators**



White



Illuminated signs - 230-240Va.c.

Mechanisms integrating LEDs and a pivoting window that can take customised labels (printed using a simple text editor on transparent printing paper)

2 Modules



Time delay switches - 230-240Va.c

Adjustable from 25 sec to 15 min

Operates:

- 1000W incandescent and halogen 230V- 2300W resistive (heating) - 400VA fluorescent and ELV halogen It is possible to install a number of timer switches in parallel on the same circuit

With integrated LED 2 wire installation 2 modules White

5 722 04

5 722 07

Green or Red



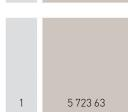
Sign with 2-state LEDs with choice of green or red configurable on the mechanism

White





Sign with blue LEDs with choice of green A choice of two power levels: 0.2 or 1 W White



Emergency stop mushroom head push-button - 230-240Va.c 10A N/O + N/C2 modules

With Key



Unlock with RONIS key no.601 Yellow/red



230V 1 module, White



230V 2 modules, White

Electronic mechanisms to be used in conjunction with support frames CMAR2MSF (2 modules) or CMAR3MSF (3 modules) and coverplates CM910PLWE or CMAR3MPLWE respectively.



Mechanisms Only















CMMRJ45C6WE

CMM910FFWE

CMM910/770AWE

CMM910\	WE CMM920/3WE		CMM910NWE	CMM910XWE
Pack	Cat No.		anisms only -	230-240Va.c.
			ssembled with s	support frames and
10	CMM910WE		1 gang switch	mechanism, 10A, white
10	CMM910RWE		1 gang switch 10A, white	right side mechanism,
10	CMM910LWE		1 gang switch 10A, white	left side mechanism,
10	CMM910RDWE		1 gang switch 10A, white	mechanism with red line,
10	CMM910RRDWE		1 gang switch with red line, 1	right side mechanism 0A, white
10	CMM910LRDWE		1 gang switch with red line, 1	left side mechanism 0A, white
10	CMM910NWE		1 gang switch LED, 10A, whit	mechanism with red e
10	CMM910RNWE		1 gang switch with red LED,	right side mechanism IOA, white
10	CMM910LNWE		1 gang switch with red LED,	left side mechanism IOA, white
10	CMM910VWE		1 gang switch 10A, white	vertical mechanism,
10	CMM910VNWE		1 gang switch with red LED,	vertical mechanism IOA, white
10	CMM910IMWE		1 gang interme	ediate switch, 10A, white
10	CMM910/15WE		1 gang switch	mechanism, 15A, white
10	CMM910/35WE		1 gang switch	mechanism, 35A, white
10	CMM920/3WE		3 gang switch	mechanism, 10A, white
10	CMM920/3NWE		3 gang switch LED, 10A, whit	mechanism with red e
		Push b	outton switch	mechanism
10	CMM910XWE		1 gang spring engraved pres	return push mechanism, s, 10A, white
		Dimm	er mechanism	ıs
10	CMM400TWE	0	400VA trailing mechanism, w	
			point unswitch	hed socket
10	CMM787RWE		10A socket out white	let, right side mechanism,
10	CMM787LWE		10A socket out	tlet, left side mechanism,

CMMRJ45C6WE	
	10
CMMRJ45C6RWE	10
CMMRJ45C6LWE	10
CMM910PWE	10
CMM920PRWE	10
CMM920PLWE	10
CMM910FFWE	10
CMM920FFRWE	10
CMM920FFLWE	10
CM910MBLANKWE	10
CMM910/770AWE	10
CMM920/770AWE	10
E	CMM920PRWE CMM920PLWE CMM910FFWE CMM920FFRWE CMM920FFLWE CM910MBLANKW CMM910/770AWE

k	Cat No.		<mark>anisms only</mark> data mechanisms
)	CMMRJ45C6WE	80	RJ45, CAT6, white
)	CMMRJ45C6RWE		RJ45, CAT6 right side mechanism, white
)	CMMRJ45C6LWE	8	RJ45, CAT6 left side mechanism, white
		Coaxi	al PAL mechanisms
)	CMM910PWE		PAL to F Type, white
)	CMM920PRWE		PAL to F Type, right side mechanism, white
)	CMM920PLWE		PAL to F Type, left side mechanism, white
		Coaxi	al F-Type mechanisms
)	CMM910FFWE		F to F type, white
)	CMM920FFRWE		F to F type, right side mechanism, white
)	CMM920FFLWE	56	F to F type, left side mechanism, white
		Blank	insert and adaptors
)	CM910MBLANKWE		1 gang blank insert, white
)	CMM910/770AWE	[0	1 gang adaptor for 770 mechanisms, white
)	CMM920/770AWE		1 gang adaptor for 770 mechanisms, left or right side, white



Installation Accessories



CM910PLWE











143





CM920PLWE	С

CMAR3MPI WE CM910SF

CM940WALLBOX

954

CM940RENDERBR

712

CM940CCLIP

CM910SHROUD

CM920SHROUD

CM940SHROUD

CM940RENDERBR

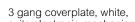
CM940CCL	IE
CIVISAUCCE	.11

(Cat No.	Pack
6	CM910PLWE	30
	CM920PLWE	30
	CMAR3MPLWE	30
	CM940PLWE	15
	CM920V1PLWE	30
	CM920V2PLWE	30
	CM920PLBLANKWE	30

Coverplates

To be assembled with mechanisms, and support frames

1 gang coverplate, white, and suits electronic mechanisms 2
2 gang coverplate, white



suits electronic mechanisms 3 mo 4 gang coverplate, white

2 gang coverplate, white, suits 2 vertical switches

2 gang coverplate, white, suits 1 vertical switch and 1 dimmer/ fan controller

Coverplate, white, blank

	Pack	Cat No.
	10	429R
	,	0140701414111701
	4	CM940WALLBOX
dules		
	4	/05
	1	435
	4	CM435/2
	20	143
	20	143/2
	20	143/2
	20	143/2V
	10	143U
	4	CM940STUDBR
!-		
ronic		

20

12

50

8

16

8

4

Wall boxes

Installation accessories



Plastic wall box with sliding nuts, retention clips and protective cover

Wall box, suits CM940SF

Fire and acoustic wall boxes

2 hour back-to-back configuration 3 hour single side configuration



Wall box

Wall box, suits CM940SF

Stud mounting brackets



Stud bracket



Stud bracket horizontal with nails

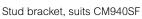


Stud bracket vertical with nails



Stud bracket vertical or horizontal





Render mounting brackets



Render bracket



Render bracket, suits CM940SF

Plaster mounting clips



Plaster wall c-clip



Plaster wall c-clip, suits CM940SF

Protective insulation shrouds




Insulation shroud, suits CM910SF



Insulation shroud, suits CM920SF



Insulation shroud, suits suits CM940SF



Support frames

To be assembled with mechanisms and coverplates



1 gang support frame



2 gang support frame

4 gang support frame

mechanism 2 modules




2 gang support frame, suits electronic



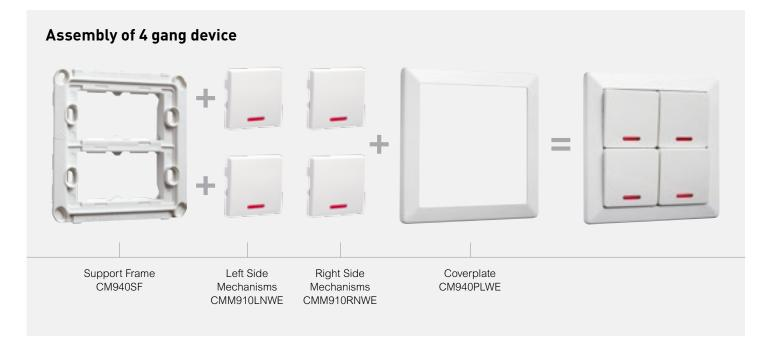
3 gang support frame, suits electronic mechanism 3 modules



Como Modular Design

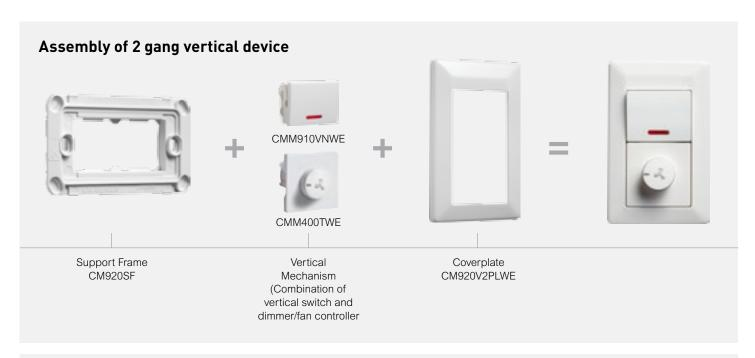









Como Modular Design



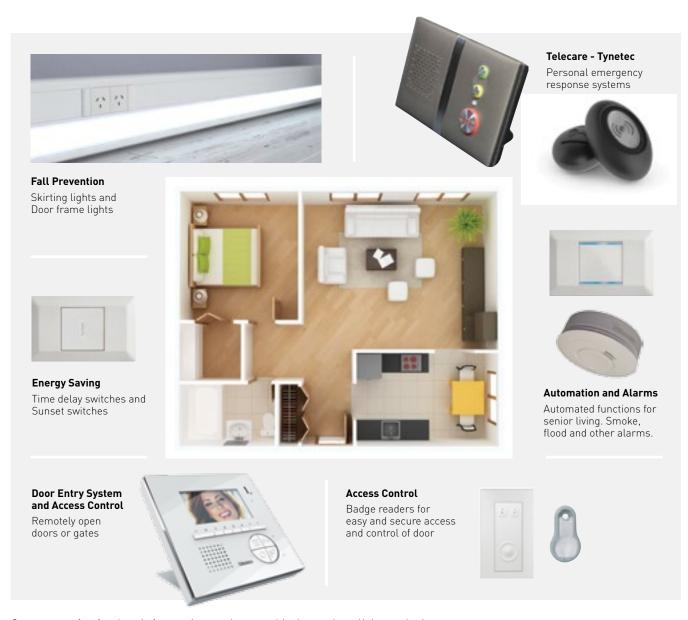






ASSISTED LIVING

Legrand offers products and systems designed for people who are experiencing a loss of independence, making it easier for them to continue living at home longer.



Contact us for further information on Legrand independent living solutions

NOTES	



Legrand Australia

Building 4 Nexus Industry Park 43-47 Lyn Pde Prestons NSW 2170 1300 369 777 www.legrand.com.au

Legrand New Zealand

106-124 Target Road Glenfield Auckland 0627 New Zealand ☎ 0800 476 009 www.legrand.co.nz